Office Container- Design Notes

General:

Container size:6000x2438mm, height 2591mm, interior clear height 2330mm. Total 30pcs of 20ft containers. Load details:

wind load: 40km/h snow load 0.00kN/m² floor live load 2.00kN/m²

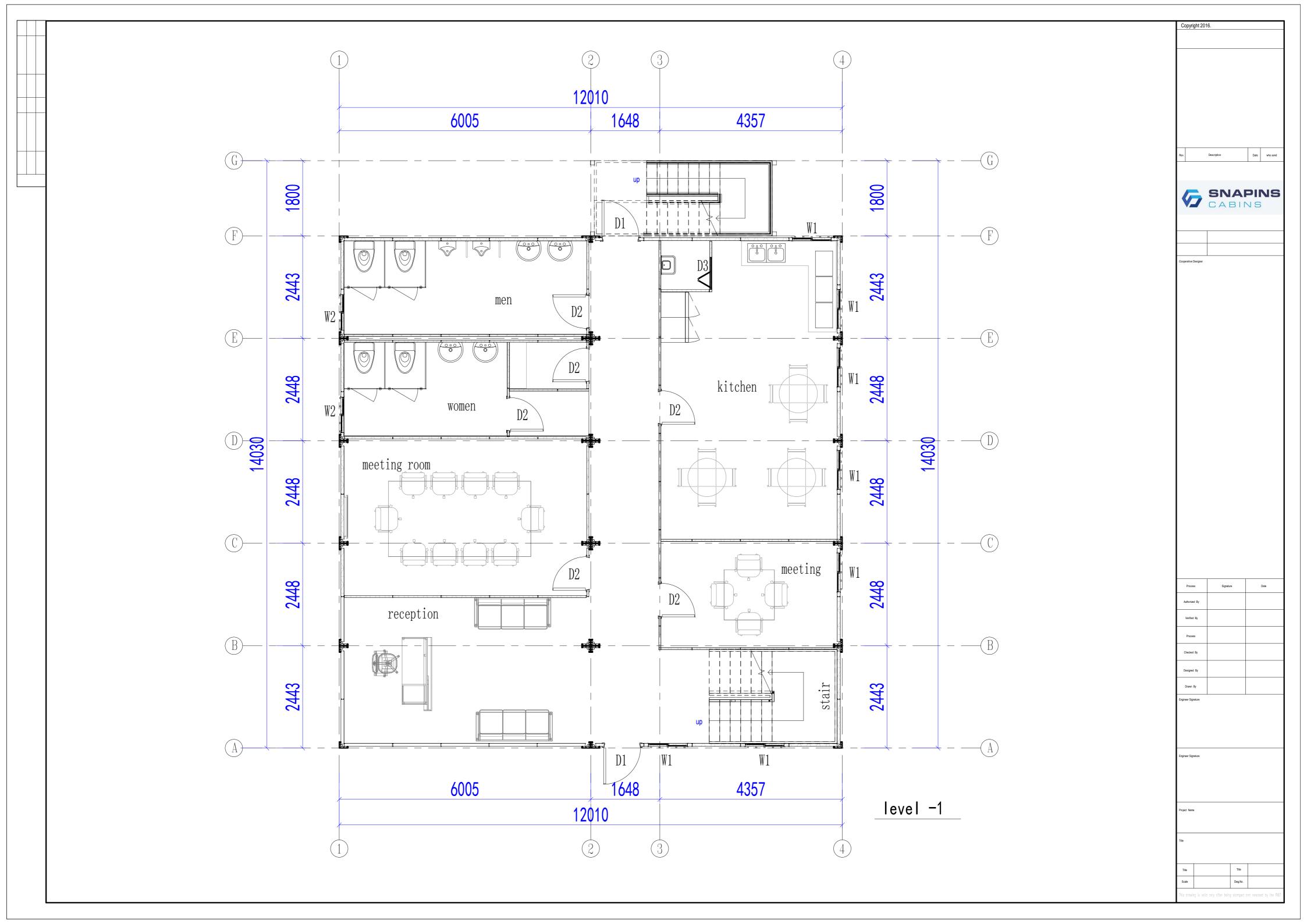
Materials specification:

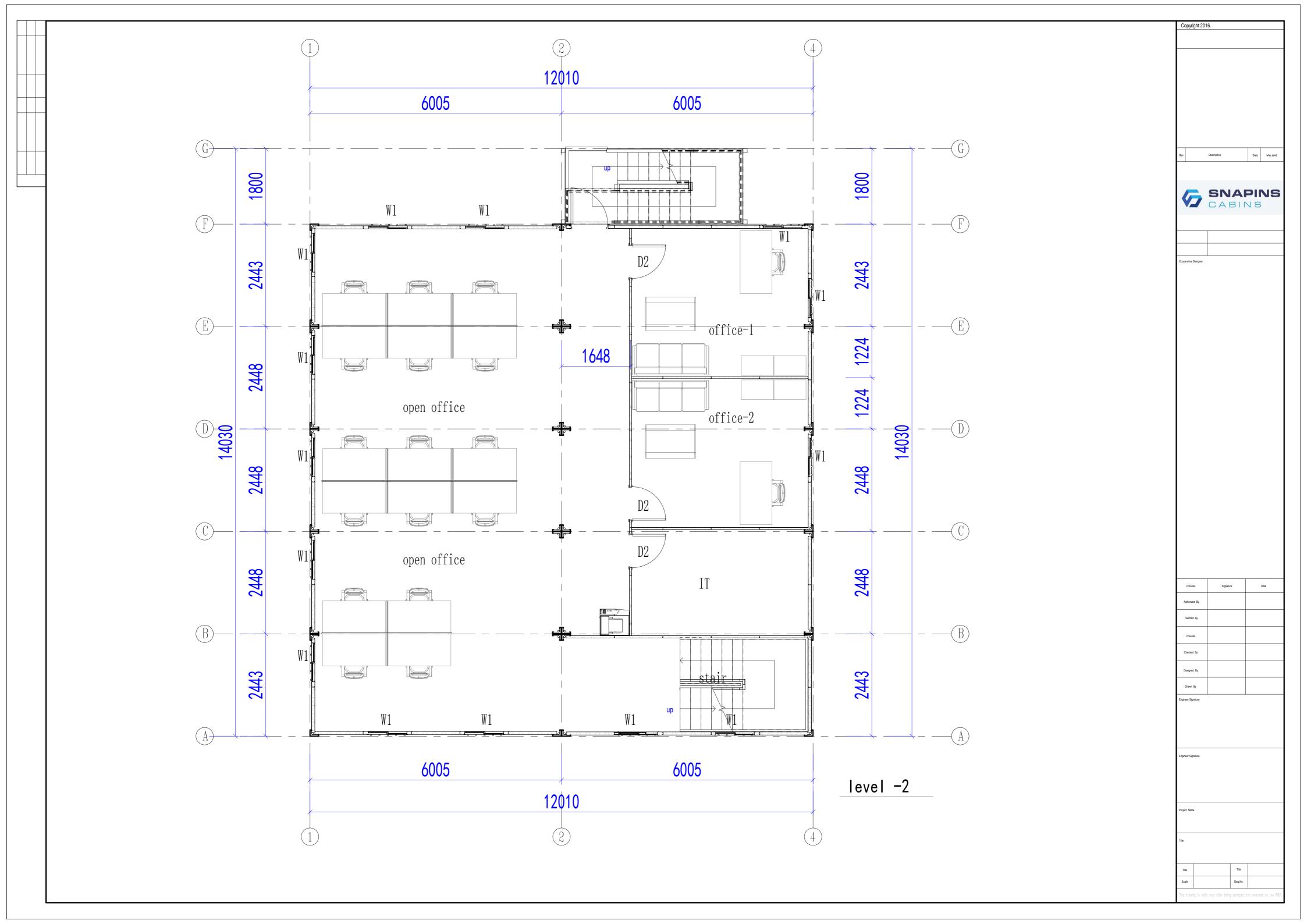
- 1. Container frame: Q355 steel, surface treated hot dip galvanization100g/m2+ powder coating.
- 2. Roof panel: 70mmPU injected insulation, PU density 45kg/m3, external side 0.45mm steel sheet (RAL9003), internal side 0.40mm steel sheet, (RAL9003).
- 3. Wall panel: 50mm or 75mmEPS sandwich panel, EPS density 12kg/m3, two sides 0.40mm steel sheet, external side (RAL9003)with rib, internal side (RAL9003).
- 4. Flooring: 1.8mmPVC floor+18mm fiber cement board. 2.5mm anti-slip PVC floor for bathroom.
- 5. Door: D1:960x2080mm steel door D2:880x2050mm steel door D3:800*2000mm aluminum bi-folding door
- 6. Window: W1, 980x1150mmPVC single glazed sliding window (with fly screen) W2, 600*600mm top hung window W3,850x600mmPVC single glazed sliding window (with fly screen)
- 7. Electricity: 30w LED light (L=1200mm), switch, 10A socket, 1xdistribution panel (1x4P32A main circuit-breaker (with leakage protection), 1x1P lighting loop, 1x1P socket loop) and 1x32A 3class outdoor waterproof socket. ETC. 110V
- 8. Bathroom

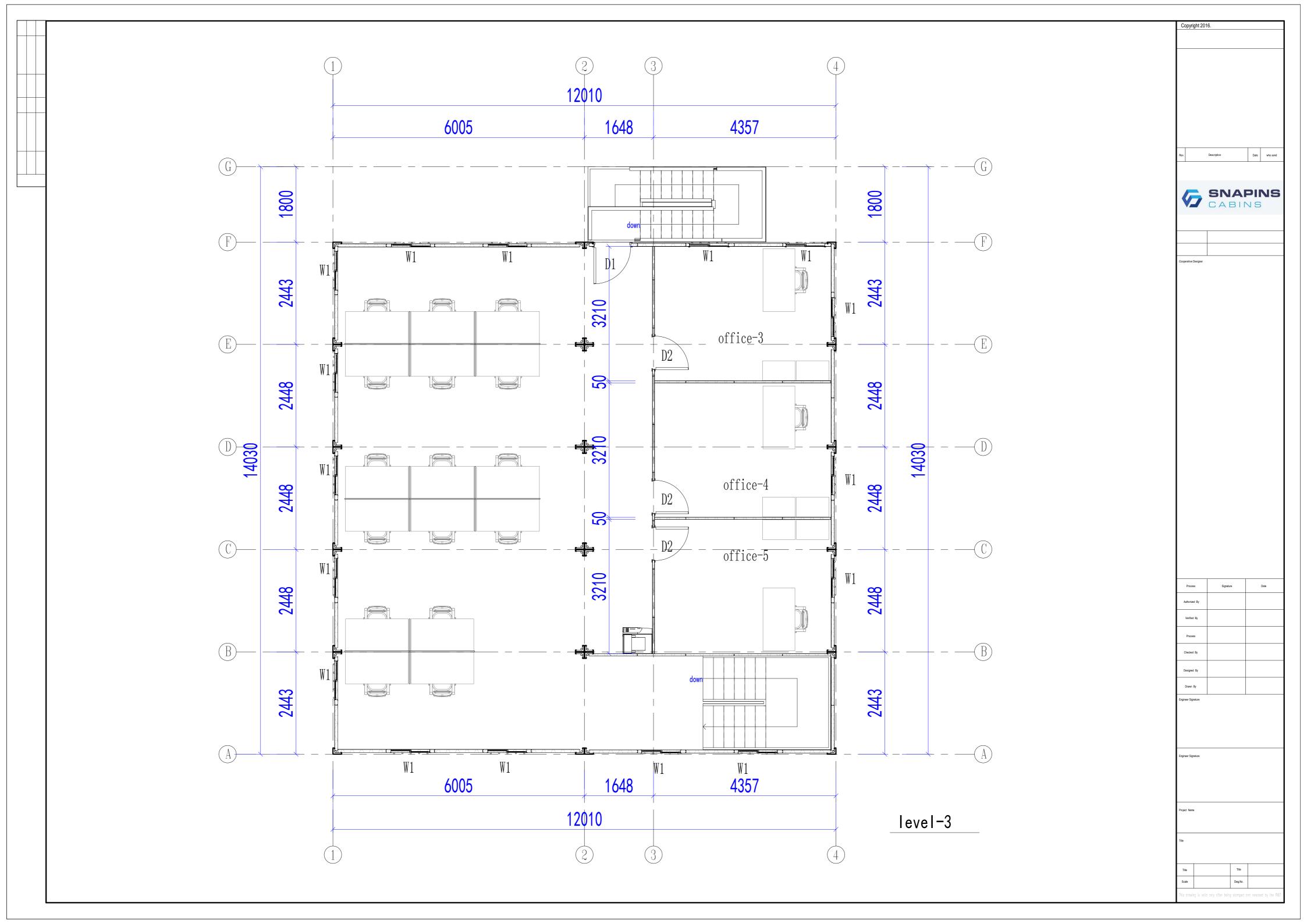
Options:

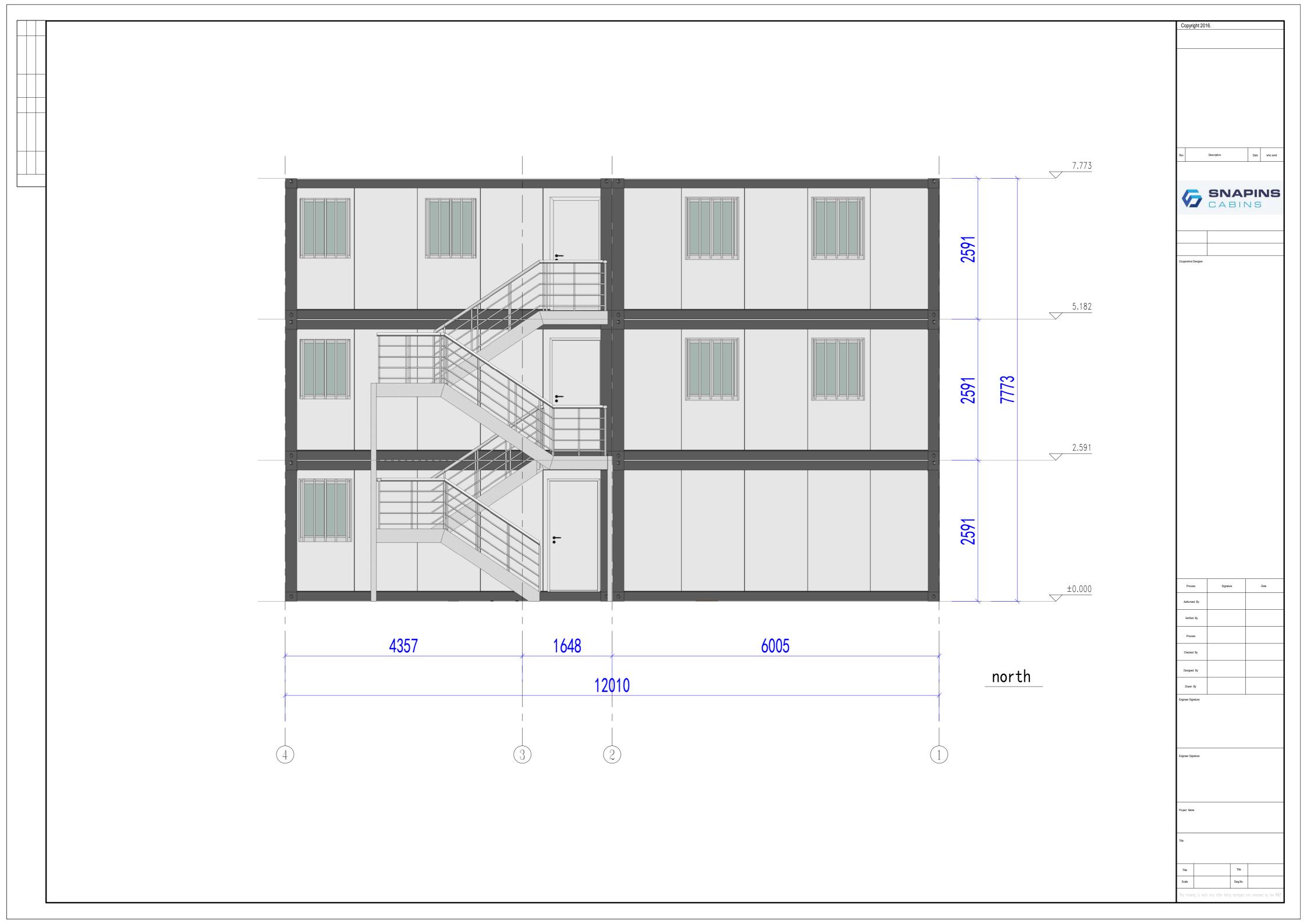
- 1. Insulation of wall panel PU (density 40kg/m³) \(\tag{rock wool (density120kg/m³)} \)
- 2. Container frame color: white, red, blue, grey.
- 3. Electricity: A/C, radiator, water heater, data etc.
- 4. Window: double glazed, roller shutter, casement window, fixed window.
- 5. Customization can be negotiated.
- 6. Loading and packing will be changed if add or change the standard materials.

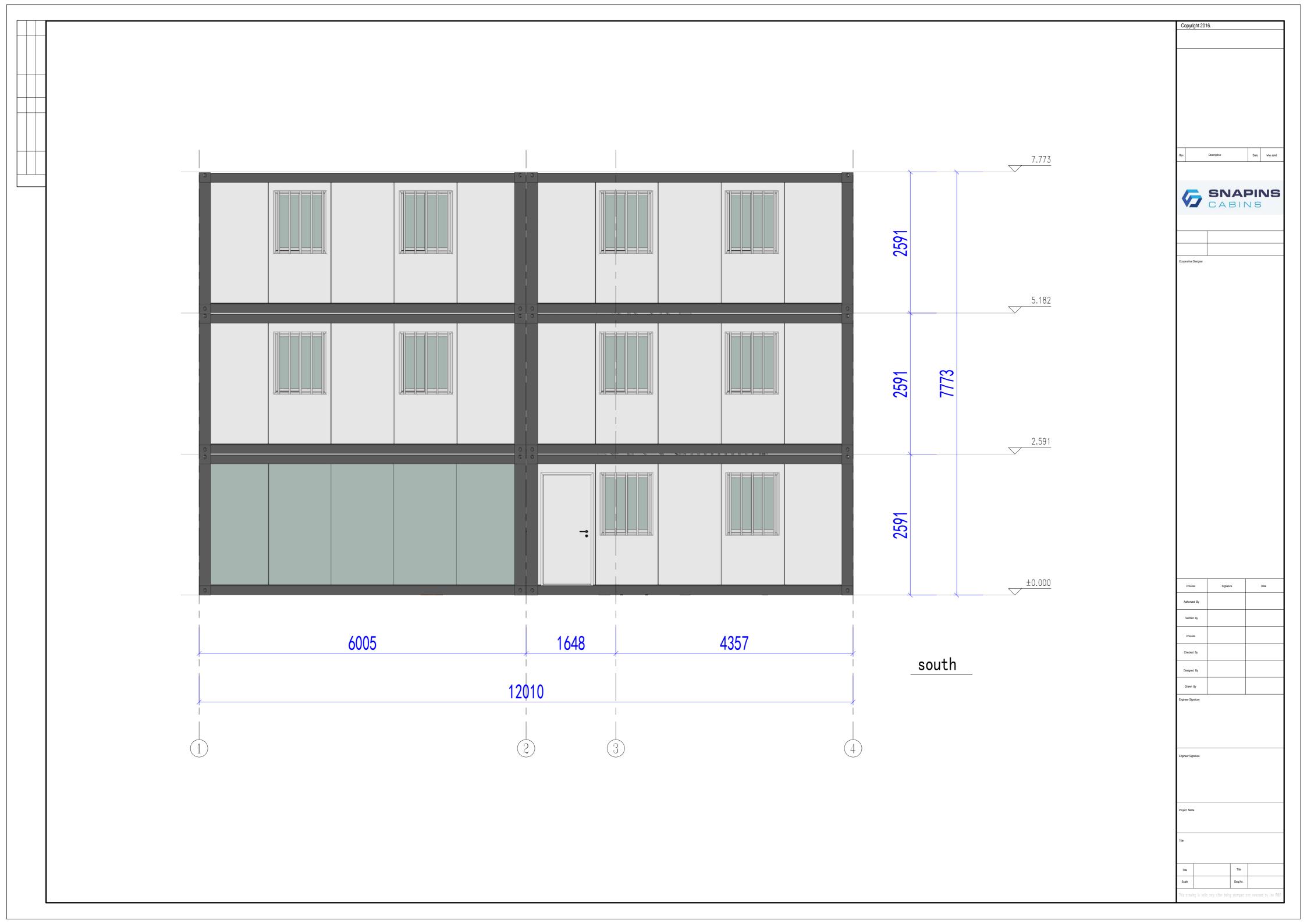
Copyright 20 THE OWNERSHIP OF THE C	OPVRIGHT IN THIS DRAWING ISRETA CONSENT MUST BE OBTAINED BEFORE	INED BY
ANY USE OR REPRODUCTIO		-
		1 1
Rev.	Description	Date who send
	CNIAF	
	SNAF	INS
	CHARLING CARLING	
	SNAPINS CABINS	
Cooperative Designer		
D	67	No.es
Process Authorized Br	Signature	Date
Authorized By	Signature	Date
	Signature	Date
Authorized By	Signature	Date
Authorized By Verified By	Signature	
Authorized By Verified By Process	Signature	Date 23/03/21
Authorized By Verified By Process Checked By		
Authorized By Verified By Process Checked By Designed By		23/03/21
Authorized By Verified By Process Checked By Designed By Drawn By		23/03/21
Authorized By Verified By Process Checked By Designed By Drawn By		23/03/21
Authorized By Verified By Process Checked By Designed By Drawn By Engineer Signature		23/03/21
Authorized By Verified By Process Checked By Designed By Drawn By		23/03/21
Authorized By Verified By Process Checked By Designed By Drawn By Engineer Signature		23/03/21
Authorized By Verified By Process Checked By Designed By Drawn By Engineer Signature		23/03/21
Authorized By Verified By Process Checked By Designed By Drawn By Engineer Signature	sy	23/03/21 23/03/21
Authorized By Verified By Process Checked By Designed By Drawn By Engineer Signature		23/03/21 23/03/21
Authorized By Verified By Process Checked By Designed By Drawn By Engineer Signature	sy	23/03/21 23/03/21
Authorized By Verified By Process Checked By Designed By Drawn By Engineer Signature Engineer Signature	sy	23/03/21 23/03/21
Authorized By Verified By Process Checked By Designed By Drawn By Engineer Signature Engineer Signature	office buildesign ne	23/03/21 23/03/21
Authorized By Verified By Process Checked By Designed By Drawn By Engineer Signature Froject Name Title Scale 8x20	office buildesign no	23/03/21 23/03/21 23/03/21 lding otes JZ J0-0

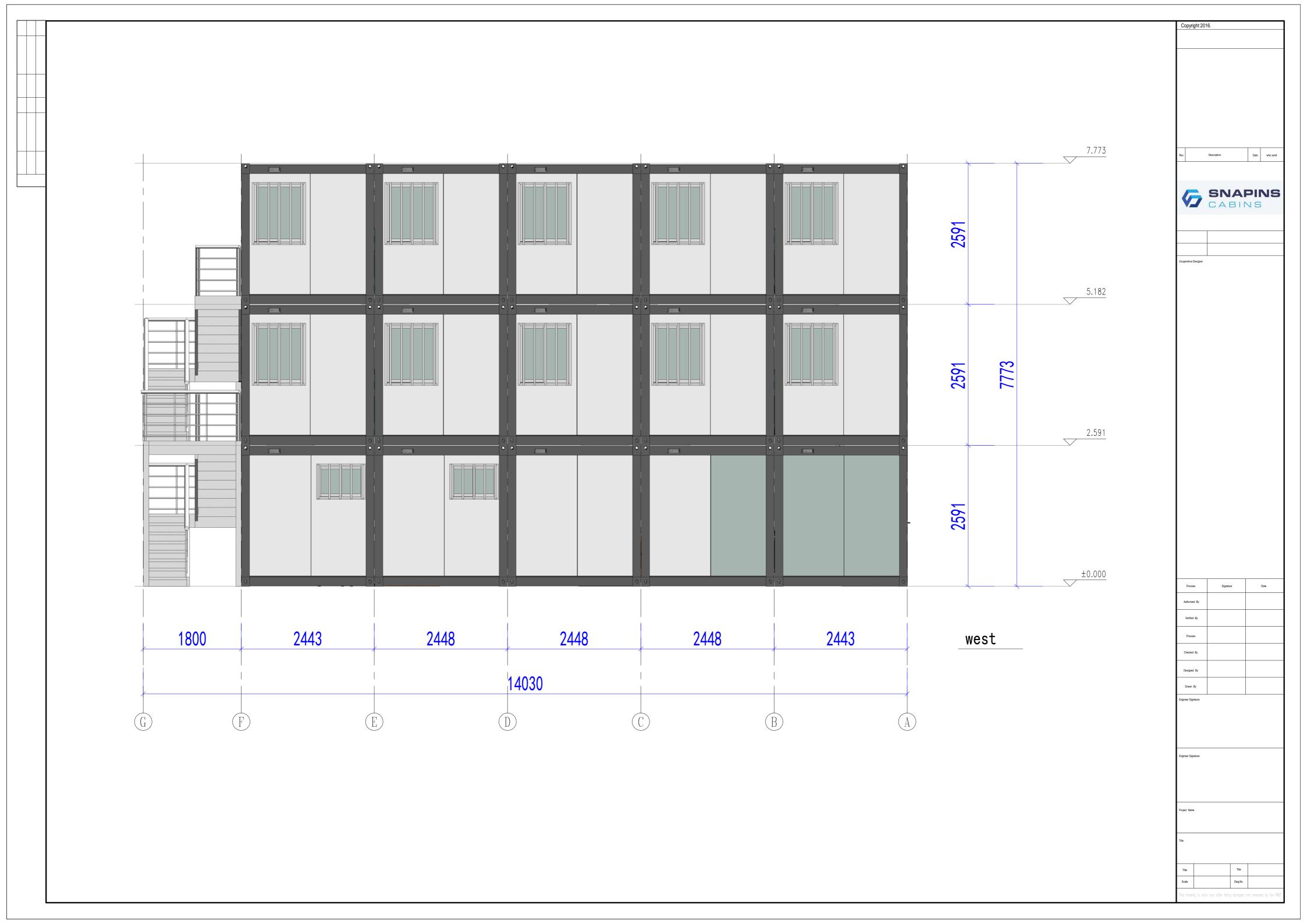


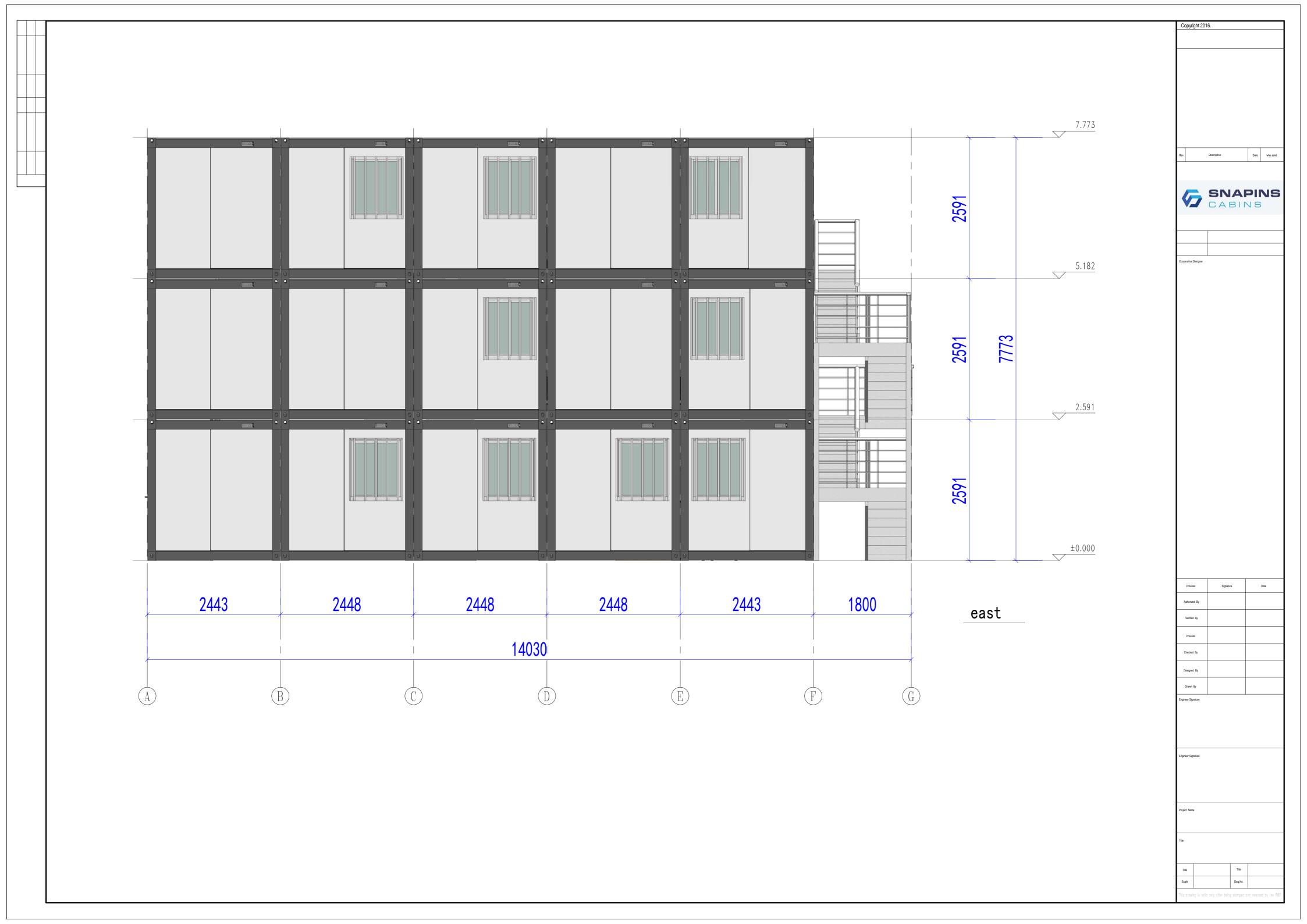
















Copyright 20	16.			
Rev.	Description		Date	who send
5	SN	AF	חוי	N E
	CAE	311/	5	
Cooperative Designer				

Process	Signature	Date
Authorized By		
Verified By		
Process		
Checked By		
Designed By		
Drawn By		
Engineer Signature		
Engineer Signature		

Project Name			
- Maria			
Title			
Title		Title	
Scale		Dwg.No.	
This drawin	ig is valid only after being	g stamped a	nd released by the R&D



Copyright 20	16.	
Rev.	Description	Date who send
6	SNA	PINS NS
Cooperative Designer		
Process	Signature	Date
Authorized By	Signature	Date
Authorized By Verified By	Signature	Date
Authorized By Verified By Process	Signature	Date
Authorized By Verified By	Signature	Date
Authorized By Verified By Process Checked By	Signature	Date
Authorized By Verified By Process Checked By Designed By	Signature	Date
Authorized By Verified By Process Checked By Designed By Drawn By	Signature	Date
Authorized By Verified By Process Checked By Designed By Drawn By	Signature	Date
Authorized By Verified By Process Checked By Designed By Drawn By	Signature	Date
Authorized By Verified By Process Checked By Designed By Drawn By Engineer Signature	Signature	Date
Authorized By Verified By Process Checked By Designed By Drawn By Engineer Signature	Signature	Date
Authorized By Verified By Process Checked By Designed By Drawn By Engineer Signature	Signature	Date
Authorized By Verified By Process Checked By Designed By Drawn By Engineer Signature	Signature	Date
Authorized By Verified By Process Checked By Designed By Drawn By Engineer Signature	Signature	Date
Authorized By Verified By Process Checked By Designed By Drawn By Engineer Signature Froject Name		Date
Authorized By Verified By Process Checked By Designed By Drawn By Engineer Signature Engineer Signature	Signature Tife Dusg No.	Date

